

ENGINEERED QUARTZ COLLECTION



T H E

LARGEST

SIZE

EVER

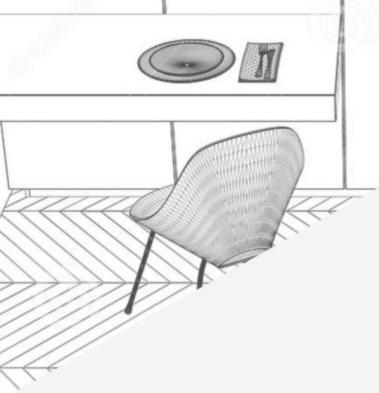
SEEN











KITCHEN

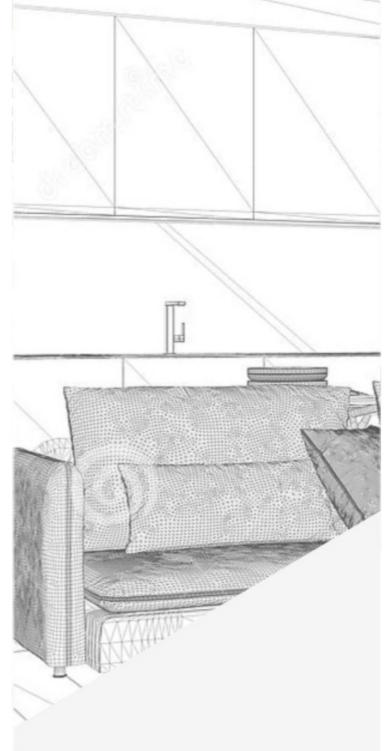
engineered quartz is technical ceramic featuring extra-large sizes and a low thickness, with the characteristics of engineered quartz.

These slabs of exceptional beauty and versatility do not fear the ravages of time.

BATHROOM

A material so innovative that it breaks down the barriers between surfaces for architecture and furnishing. Strength plus lightness, very large sizes and a low thickness to make floors, walls, furnishings and finishings. Not just surfaces.





FURNITURE

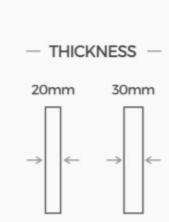
engineered quartz offers a very rich variety of textural effects so as to always find the right uncompromising inspiration. Each material is a prototype of beauty.

OFFICE

engineered quartz
so innovative and versatile
that they break down the barriers
between surfaces for architecture
and furnishing,
between indoor and outdoor use.
The freedom to design grows, with
solutions that were impossible until
yesterday.



Ε Ε 0 0 7 2 × 0 0 9



INDEX 🚟

BARSA PEARL	10	CRYSTAL WHITE	73
BELLA WHITE	14	CRYSTAL YELLOW	77
CASTLE	18	EMPIRE WHITE	81
COSMIC GRAY	22	EVOLVE CARARRA	85
COTTON WHITE	26	FROST WHITE	89
CRYPTIC GRAY	30	GINGER TAN	93
CRYSTAL ANTARTICA	34	GREEGOL CARARR	97
CRYSTAL AQUA GREEN	38	GREEK WHITE	100
CRYSTAL BLACK	42	MARMOL CARARRA	104
CRYSTAL COSTAMAPLE	46	MARMOL CLOUD	108
CRYSTAL DARK BLUE	50	MONTANA	112
CRYSTAL DARK GREEN	54	ROYAL GREY	116
CRYSTAL LIGHT BLUE	58	ROYAL WHITE	120
CRYSTAL LIGHT BROWN	61	SILK CARARRA	124
CRYSTAL LIGHT RED	65	TAN FLAKES	128
CRYSTAL RED	69	VICENZA CARARRA	132



GRAND VIN TEAU LATOUR GAIA & REY

CLOSEUP VIEW: BARSA PEARL / 1600X3200MM / ENGINEERED QUARTZ STONE



BARSA PEARL



SIZE:

1600x 3200mm

APPLICATIONS:







THICKNESS: 20mm / 30mm



BARSA PEARL

APPLICATIONS:







THICKNESS: 20mm / 30mm

FINISH: POLISHED



SIZE: 1600x3200mm ENGINEERED QUARTZ STONE






CLOSEUP VIEW: BELLA WHITE / 1600X3200MM / ENGINEERED QUARTZ STONE



BELLA WHITE



SIZE:

1600x 3200mm ENGINEERED OUARTZ STONE

APPLICATIONS:







THICKNESS: 20mm / 30mm



BELLA WHITE

APPLICATIONS:









THICKNESS: 20mm / 30mm

FINISH: POLISHED



SIZE: 1600x3200mm ENGINEERED QUARTZ STONE






CLOSEUP VIEW: CASTLE / 1600X3200MM / ENGINEERED QUARTZ STONE



CASTLE



SIZE:

1600x 3200mm

APPLICATIONS:







THICKNESS: 20mm / 30mm



CASTLE

APPLICATIONS:







THICKNESS: 20mm / 30mm

FINISH: POLISHED



SIZE: 1600x3200mm ENGINEERED QUARTZ STONE





CLOSEUP VIEW: COSMIC GRAY / 1600X3200MM / ENGINEERED QUARTZ STONE



COSMIC GRAY



SIZE:

1600x 3200mm ENGINEERED OUARTZ STONE

APPLICATIONS:







THICKNESS: 20mm / 30mm



COSMIC GRAY

APPLICATIONS:







HOSPITAL WELLNES


THICKNESS: 20mm / 30mm

FINISH: POLISHED



SIZE: 1600x3200mm ENGINEERED QUARTZ STONE









COTTON WHITE



1600x 3200mm

APPLICATIONS:







THICKNESS: 20mm / 30mm



COTTON WHITE

APPLICATIONS:








THICKNESS: 20mm / 30mm

FINISH: POLISHED



SIZE: 1600x3200mm ENGINEERED QUARTZ STONE






CLOSEUP VIEW: CRYPTIC GRAY / 1600X3200MM / ENGINEERED QUARTZ STONE



CRYPTIC GRAY



SIZE:

1600x 3200mm

APPLICATIONS:







THICKNESS: 20mm / 30mm



CRYPTIC GRAY

APPLICATIONS:







THICKNESS: 20mm / 30mm



SIZE: 1600x3200mm ENGINEERED QUARTZ STONE






CLOSEUP VIEW: CRYSTAL ANTARTICA / 1600X3200MM / ENGINEERED QUARTZ STONE



CRYSTAL ANTARTICA



SIZE:

1600x 3200mm

APPLICATIONS:







THICKNESS: 20mm / 30mm



CRYSTAL ANTARTICA

APPLICATIONS:







DSPITAL ELLNESS

THICKNESS: 20mm / 30mm



SIZE: 1600x3200mm ENGINEERED QUARTZ STONE





CLOSEUP VIEW: CRYSTAL AQUA GREEN / 1600X3200MM / ENGINEERED QUARTZ STONE



CRYSTAL AQUA GREEN



1600x 3200mm

ENGINEERED OUARTZ STONE









THICKNESS: 20mm / 30mm



CRYSTAL AQUA GREEN

APPLICATIONS:







THICKNESS: 20mm / 30mm



SIZE: 1600x3200mm ENGINEERED QUARTZ STONE






CLOSEUP VIEW: CRYSTAL BLACK / 1600X3200MM / ENGINEERED QUARTZ STONE



CRYSTAL BLACK



SIZE:

1600x 3200mm ENGINEERED OUARTZ STONE

APPLICATIONS:







THICKNESS: 20mm / 30mm



CRYSTAL BLACK

APPLICATIONS:







THICKNESS: 20mm / 30mm



SIZE: 1600x3200mm ENGINEERED QUARTZ STONE



CLOSEUP VIEW: CRYSTAL COSTAMAPLE / 1600X3200MM / ENGINEERED QUARTZ STONE

CRYSTAL COSTAMAPLE



APPLICATIONS:







THICKNESS: 20mm / 30mm



CRYSTAL COSTAMAPLE

APPLICATIONS:










THICKNESS: 20mm / 30mm



SIZE: 1600x3200mm ENGINEERED QUARTZ STONE





CLOSEUP VIEW: CRYSTAL DARK BLUE / 1600X3200MM / ENGINEERED QUARTZ STONE







1600x 3200mm ENGINEERED OUARTZ STONE









THICKNESS: 20mm / 30mm



CRYSTAL DARK BLUE

APPLICATIONS:







THICKNESS: 20mm / 30mm



SIZE: 1600x3200mm ENGINEERED QUARTZ STONE








CRYSTAL DARK GREEN



1600x 3200mm



APPLICATIONS:







THICKNESS: 20mm / 30mm



CRYSTAL DARK GREEN

APPLICATIONS:







HEN HOSPITAL TH WELLNESS


THICKNESS: 20mm / 30mm

FINISH: POLISHED



SIZE: 1600x3200mm ENGINEERED QUARTZ STONE





CLOSEUP VIEW: CRYSTAL LIGHT BLUE / 1600X3200MM / ENGINEERED QUARTZ STONE



CRYSTAL LIGHT BLUE



SIZE:

1600x 3200mm ENGINEERED OUARTZ STONE

APPLICATIONS:







THICKNESS: 20mm / 30mm



CRYSTAL LIGHT BLUE

APPLICATIONS:









THICKNESS: 20mm / 30mm



SIZE: 1600x3200mm ENGINEERED QUARTZ STONE





CLOSEUP VIEW: CRYSTAL LIGHT BROWN / 1600X3200MM / ENGINEERED QUARTZ STONE



CRYSTAL LIGHT BROWN



1600x 3200mm









THICKNESS: 20mm / 30mm



CRYSTAL LIGHT BROWN

APPLICATIONS:







THICKNESS:

20mm / 30mm

FINISH: POLISHED



SIZE: 1600x3200mm ENGINEERED QUARTZ STONE






CLOSEUP VIEW: CRYSTAL LIGHT RED / 1600X3200MM / ENGINEERED QUARTZ STONE



CRYSTAL LIGHT RED



SIZE:

1600x 3200mm

APPLICATIONS:







THICKNESS: 20mm / 30mm



CRYSTAL LIGHT RED

APPLICATIONS:










THICKNESS: 20mm / 30mm



SIZE: 1600x3200mm ENGINEERED QUARTZ STONE






CLOSEUP VIEW: CRYSTAL RED / 1600X3200MM / ENGINEERED QUARTZ STONE



CRYSTAL RED



SIZE:

1600x 3200mm ENGINEERED QUARTZ

APPLICATIONS:







THICKNESS: 20mm / 30mm



CRYSTAL RED

APPLICATIONS:







THICKNESS: 20mm / 30mm



SIZE: 1600x3200mm ENGINEERED QUARTZ STONE






CLOSEUP VIEW: CRYSTAL WHITE / 1600X3200MM / ENGINEERED QUARTZ STONE



CRYSTAL WHITE



SIZE:

1600x 3200mm ENGINEERED OUARTZ

APPLICATIONS:







THICKNESS: 20mm / 30mm



CRYSTAL WHITE

APPLICATIONS:







THICKNESS: 20mm / 30mm

FINISH: POLISHED













SIZE:

1600x 3200mm

APPLICATIONS:







THICKNESS: 20mm / 30mm



CRYSTAL YELLOW

APPLICATIONS:









THICKNESS: 20mm / 30mm

FINISH: POLISHED









EMPIRE WHITE

SIZE:

1600x 3200mm

ENGINEERED OUARTZ STONE

APPLICATIONS:







THICKNESS: 20mm / 30mm



EMPIRE WHITE

APPLICATIONS:









THICKNESS: 20mm / 30mm

FINISH: POLISHED









EVOLVE CARARRA



SIZE:

1600x 3200mm

APPLICATIONS:







THICKNESS: 20mm / 30mm



EVOLVE CARARRA

APPLICATIONS:







THICKNESS: 20mm / 30mm

FINISH: POLISHED









FROST WHITE



ENGINEERED OUARTZ STONE









THICKNESS: 20mm / 30mm



FROST WHITE

APPLICATIONS:









THICKNESS: 20mm / 30mm

FINISH: POLISHED








CLOSEUP VIEW: GINGER TAN / 1600X3200MM / ENGINEERED QUARTZ STONE



GINGER TAN



SIZE:

1600x 3200mm

APPLICATIONS:







THICKNESS: 20mm / 30mm



GINGER TAN

APPLICATIONS:










THICKNESS: 20mm / 30mm

FINISH: POLISHED









GREEGOL CARARR



1600x 3200mm ENGINEERED OUARTZ STONE

APPLICATIONS:







THICKNESS: 20mm / 30mm



GREEGOL CARARR

APPLICATIONS:







THICKNESS: 20mm / 30mm



SIZE: 1600x3200mm ENGINEERED QUARTZ STONE







GREEK WHITE



SIZE:

1600x 3200mm

APPLICATIONS:







THICKNESS: 20mm / 30mm



GREEK WHITE

APPLICATIONS:









THICKNESS: 20mm / 30mm



SIZE: 1600x3200mm ENGINEERED QUARTZ STONE



CLOSEUP VIEW: MARMOL CARARRA / 1600X3200MM / ENGINEERED QUARTZ STONE



MARMOL CARARRA



1600x 3200mm



APPLICATIONS:







THICKNESS: 20mm / 30mm



MARMOL CARARRA

APPLICATIONS:







THICKNESS: 20mm / 30mm

FINISH: POLISHED





CLOSEUP VIEW: MARMOL CLOUD / 1600X3200MM / ENGINEERED QUARTZ STONE



MARMOL CLOUD



SIZE:

1600x 3200mm

APPLICATIONS:







THICKNESS: 20mm / 30mm



MARMOL CLOUD

APPLICATIONS:









THICKNESS: 20mm / 30mm




SIZE: 1600x3200mm ENGINEERED QUARTZ STONE



CLOSEUP VIEW: MONTANA / 1600X3200MM / ENGINEERED QUARTZ STONE



MONTANA



SIZE:

1600x 3200mm

APPLICATIONS:







THICKNESS: 20mm / 30mm



MONTANA

APPLICATIONS:







THICKNESS: 20mm / 30mm

FINISH: POLISHED








CLOSEUP VIEW: ROYAL GREY / 1600X3200MM / ENGINEERED QUARTZ STONE



ROYAL GREY



SIZE:

1600x 3200mm

APPLICATIONS:







THICKNESS: 20mm / 30mm



ROYAL GREY

APPLICATIONS:









THICKNESS: 20mm / 30mm

FINISH: POLISHED







CLOSEUP VIEW: ROYAL WHITE / 1600X3200MM / ENGINEERED QUARTZ STONE



ROYAL WHITE



SIZE:

1600x 3200mm

APPLICATIONS:







THICKNESS: 20mm / 30mm



ROYAL WHITE

APPLICATIONS:








THICKNESS: 20mm / 30mm



SIZE: 1600x3200mm ENGINEERED QUARTZ STONE







SILK CARARRA



SIZE:

1600x 3200mm

APPLICATIONS:







THICKNESS: 20mm / 30mm



SILK CARRARA

APPLICATIONS:









THICKNESS: 20mm / 30mm

FINISH: POLISHED






CLOSEUP VIEW: TAN FLAKES / 1600X3200MM / ENGINEERED QUARTZ STONE



TAN FLAKES



1600x 3200mm



APPLICATIONS:







THICKNESS: 20mm / 30mm



TAN FLAKES

APPLICATIONS:







THICKNESS: 20mm / 30mm

FINISH: POLISHED









VICENZA CARARRA



SIZE:

1600x 3200mm

APPLICATIONS:







THICKNESS: 20mm / 30mm



VICENZA CARARRA

APPLICATIONS:







THICKNESS: 20mm / 30mm

FINISH: POLISHED









RMC READYMIX PORSELANO (INDIA) LIMITED

Manufacturer and Global Supply Partners Tiles | Bathware | Quartz | Accessories

- O Corporate Office: 7th Floor, Windsor, C.S.T. Road, Kalina, Santacruz (E), Mumbai 400 098, Maharashtra, India.
- Q Liaison Office: 242, 8-A, National Highway, Dhuva, Morbi 363 621, Gujarat, India.